Milono Horizontal Radiator

Installation Guide

Contents

Safety & General Information Page - 2

Installation Page - 2/3/4

Product Information Page - 2

Aftercare Page - 5


Your Guarantee Page - 5

Please read carefully...

- This product is only suitable for use on indirect or sealed central heating systems inc. Combi boilers
- Do not throw away packaging until you have located and confirmed that you have all included parts.
- This radiator must be installed by a qualified plumber or other fully competent person.
- For your own protection we recommend that you wear safety boots and gloves.
- Inspect the finish on the product for signs of damage before installation.
- The provided fixings are for solid brick walls only, if installing on any other surface please check that it will safely support the product and purchase suitable fixings.

Installation

Tools required for installing:



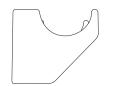
Product Information

• This product can only be used at PN 1MPa (10g/cm², 10 Bar). It should only be filled with water, and at a temperature below 100 °C (212°F). See table below for installation requirements.

• If the temperature exceeds 48 °C (or 120 °F), please show a warning sign near the product to avoid burning and scolding accidents.

• This Product is only suitable for use on indirect or sealed central heating systems including combination boilers.

Your Radiator is supplied with x4 fixing brackets. They are specifically designed as two large for the top of the unit and two small on the bottom as seen below.

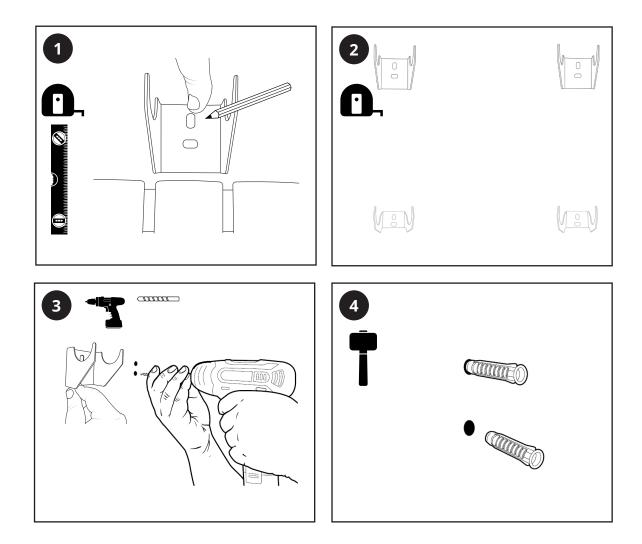


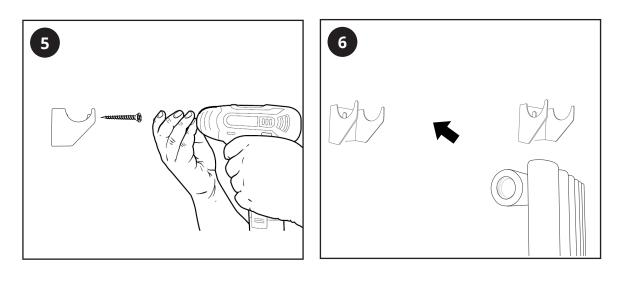
Top Bracket x2

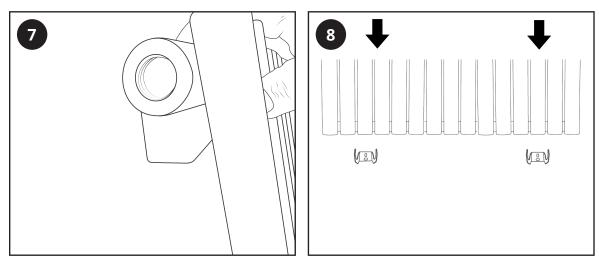


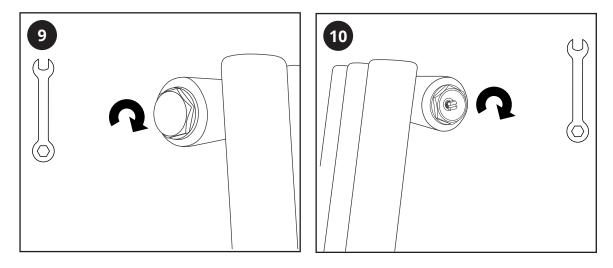
Bottom Bracket x2

*Brackets may vary by product









Clean any marks with a soft dry cloth, for stubborn stains please clean with mild soapy water and buff out with a soft cloth. DO NOT use abrasive or acidic cleaners, if you are unsure, please contact us first.

Your Guarantee

- This product is covered by a 20 year guarantee.
- The guarantee starts from the date of purchase.
- The guarantee covers you against issues caused as a result of manufacturing related issues, it does not apply to issues that are found to be a result of poor installation.
- · Labour costs for installation of the product are not covered under this warranty.

Recycling and Disposal

Please recycle the packaging in accordance with your local government regulations on waste handling, and follow the same advice at the end of the products life.

Product - Steel.

Packaging - Cardboard, plastic, steel.

Contact us

MIlano LTD

Unit 1 & 2 Dawson Ct

Burnley

Lancashire

BB11 5UB

5