# 18mm Pipe Sleeves

## Installation Guide

#### Contents

Product Information Page - 1

Tools required for installing Page - 1

Parts included Page - 1

Installation Page - 2

Warranty Information Page - 2

Recycling & Disposal Page - 2

#### **Product Information**

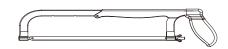
#### Please read carefully...

- Check the product for defects before installing.
- If you are unsure how to install this product, please consult a qualified installer or contact us directly.
- ✔ Please take care when fitting the flange not to scratch the pipe.

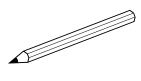
#### Installation

#### **Tools Required:**

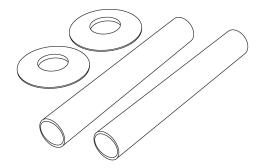


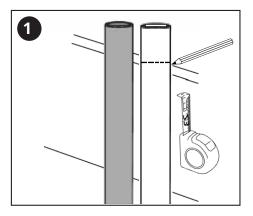


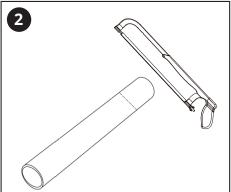


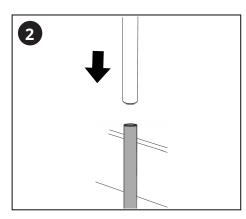


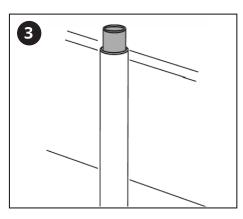
#### Parts included:

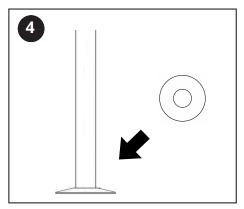


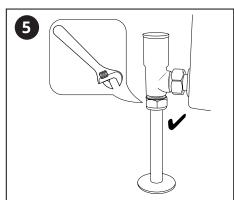












# Warranty Information

- This product is covered by a 2 year guarantee.
- The guarantee starts from the date of purchase.
- The guarantee covers you against issues caused as a result of manufacturing related issues, it does not apply to issues that are found to be a result of poor installation.
- Labour costs for installation of the product are not covered under this warranty.

### Aftercare

Clean any marks with a soft dry cloth, for stubborn stains please clean with mild soapy water and buff out with a soft cloth. DO NOT use abrasive or acidic cleaners, if you are unsure, please contact us first.

# Recycling & Disposal

Please recycle / dispose of this product in accordance with your local council / government guidelines.

## Contact Us

LDG Unit 1&2 Dawson Ct, Burnley, BB11 5UB.